

ADA Paratransit Service

samTrans

- ADA Americans with Disabilities Act
- SamTrans Paratransit Service
- Cost of Service
- How Service is Funded
- Registrants
- Managing Demand
- Paratransit Customers
- Operating Statistics
- Demographics
- Senior Mobility Initiative
- Summary



ADA



ADA - Americans with Disabilities Act passed 1990

- Full accessibility on all fixed-route buses (lifts/ramps)
- Complimentary Paratransit service for those unable to fixed-route transit
- ADA Paratransit characteristics/requirements:
 - Shared ride
 - Advance reservation
 - Zero denial for service
 - Service day/time parallel to fixed-route service

3

SamTrans Paratransit Service



- Paratransit service provides equal opportunity for mobility to people with disabilities who can't use conventional fixed-route transit
- SamTrans commitment to paratransit pre-dates ADA
- SamTrans provides service beyond what is required by ADA
- Demand for ADA has service has grown dramatically
- Unfunded Federal mandate

Cost of Service

samTrans

Total Costs	FY2009 \$13,614,337	<u>FY2010</u> \$12,908,024	<u>FY2011</u> \$12,677,004	FY2012 13,583,328
Total Trips	332,337	321,071	315,926	304,427
Average Cost	\$41.01	\$40.21	\$40.12	\$42.35
Constant '07\$	\$39.01	\$37.80	\$37.09	\$39.32
Farebox Ratio	4.5%	5.3%	6.0%	5.8%



(fixed-route)





5

Coastside Service Costs

samTrans

RediCoast ADA	\$1,341,810
RediCoast non-ADA	\$ 260,163
SamCoast	\$ 152,926
	\$1,744,899
Coastside Route 17	\$ 643,473

How Service is Funded



San Mateo County Transportation Authority Paratransit funding

- Original Measure A
 - \$25 million fund established permanent source, invest, use proceeds to fund service
- New Measure A
 - 4% of measure, approximately \$2.7 million/year designated "...to meet the special mobility needs of county residents through paratransit and other accessible services."

7

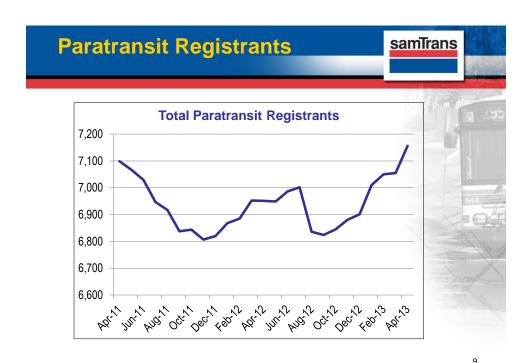
How Service is Funded

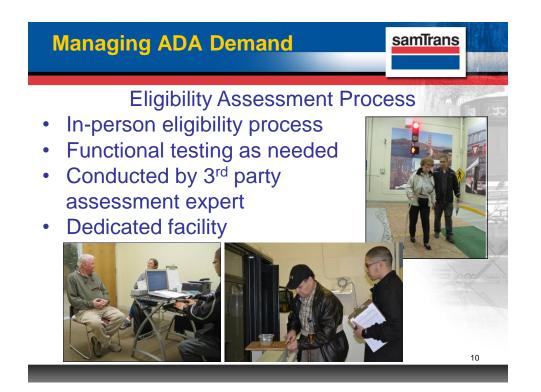
samTrans

Fares	\$ 781,811
TDA 4.5	1,608,821
STA	504,645
Operating Grants	697,315*
Interest Income	406,337
Measure A	2,779,030
Measure M	1,400,000
Sales Tax	<u>5,405,369*</u>
Total FY 2012	\$13,583,328**

^{*} Funding could be use for other non-ADA transit services

^{**} Does not include \$1,107,717 to provide fixed-route ADA requirements





Managing ADA Demand

samTrans

- Conditional eligibility
- Travel training
- Free fare on fixed-route at all times
- Older driver seminars





11

Paratransit Customers

samTrans

62% - above age 70

22% - non-ambulatory

19% have cognitive disabilities



12% have visual disabilities

16% - fare assistance

98% live within 3/4 mile of SamTrans bus routes

Paratransit Customers

samTrans

Non-ambulatory customers

- 22% of eligible riders
- 44% of trips.

Low income customers

- 16% of eligible riders
- 33% of trips



13

Paratransit Customers

<u>samTrans</u>

10% - to dialysis centers

18% - to adult day care centers

Other key destinations include hospitals, doctor's appointments, senior centers, colleges, senior

housing, and shopping



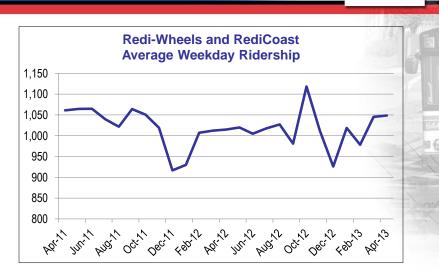


Operating Statistics

15

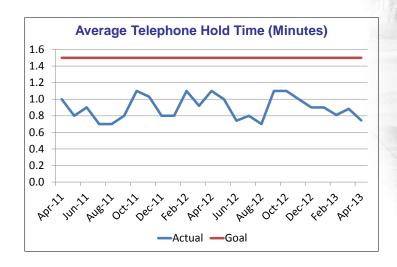
Ridership

samTrans



Telephone Hold Time

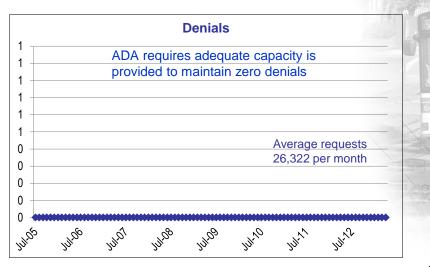


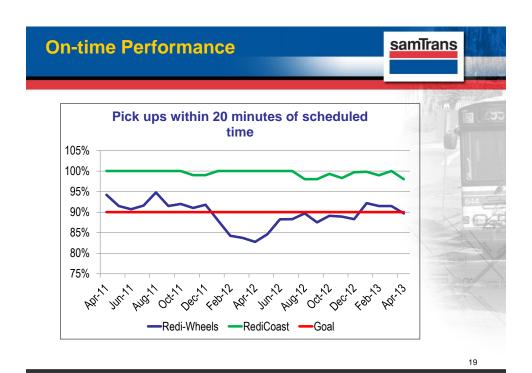


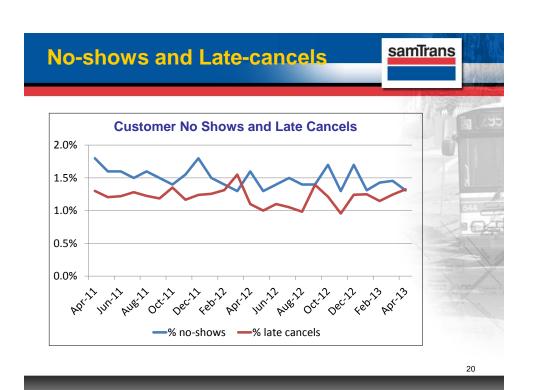
17

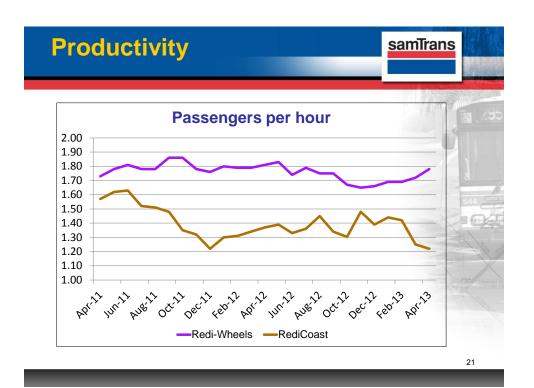
Redi-Wheels Trip Denials

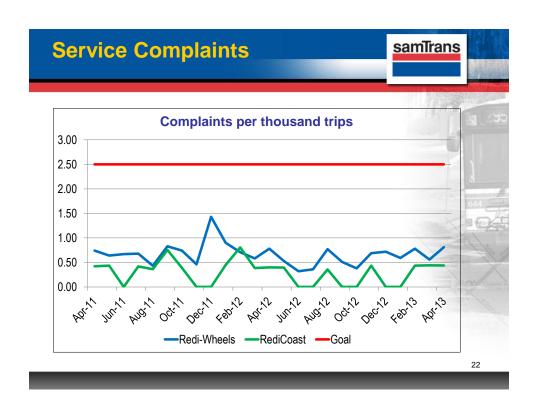












Demographic Information

samTrans

"Silver Tsunami" – expected aging in place for San Mateo County residents

Adults Age 85 + expected to increase by 148% (fastest growing demographic)

San Mateo County's aging model predicts San Mateo County's population of senior citizens will increase by more than 70% over the next 20 years

23

Senior Mobility Initiative



- Beyond Paratransit, growing need for a variety of senior mobility services
- Senior Mobility Action Plan Initiatives
 - Senior Mobility Guide
 - Community Transit Planning & Funding Guidebook
 - Mobility Ambassador Program
 - Volunteer Driver Symposium
- Expansion of these and other initiatives to improve senior mobility will require funding

Summary



- Paratransit service provides an essential lifeline for most needy county residents
- SamTrans provides high quality paratransit service that exceeds ADA requirements
- Paratransit demand, costs, and efficiencies have been well managed
- High cost of Paratransit service requires significant SamTrans financial subsidy – adding to District's structural imbalance
- Demand for Paratransit and other senior mobility services will continue to grow based on demographics of the county
- Long-term funding must be identified to reduce dependence on SamTrans Sales Tax to fund ADA services
- Absent new sources of funds, District faces uncertain financial future, with probable fixed-route service cuts, with corresponding reductions in Paratransit service