

Transportation Authority

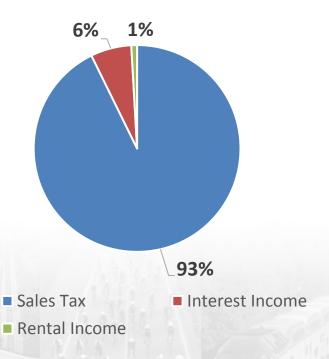
Preliminary FY2019 Budget

Board of Directors May 3, 2018



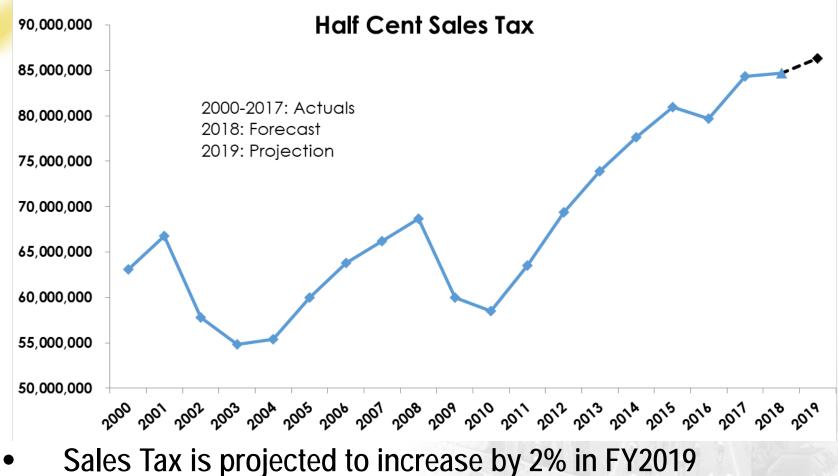
| | FY2018 Revised Proposed | FY2019 Preliminary |
|-----------------|-------------------------------|-----------------------|
| Sales Tax | \$84.7 | \$86.4 |
| Interest Income | 3.7 | 5.9 |
| Rental Income | 0.8 | 0.8 |
| Grant Proceeds | 0.2 | |
| TOTAL REVENUE | \$89.4 | \$93.1 |







Sales Tax



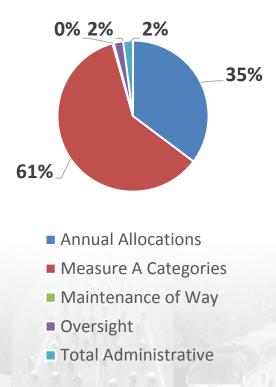


FY2019 Expenditures

(in millions)

| | FY2018 Revised Proposed | FY2019 Preliminary |
|----------------------|-------------------------------|-----------------------|
| Annual Allocations | \$30.9 | \$31.5 |
| Measure A Categories | 54.0 | 54.0 |
| Maintenance of Way | 0.3 | 0.3 |
| Oversight | 1.8 | 1.8 |
| Total Administrative | 1.9 | 1.9 |
| EXPENDITURES | \$88.8 | \$89.4 |

Percent of Total Expenditures FY19 Preliminary Budget





Annual Allocations

(in millions)

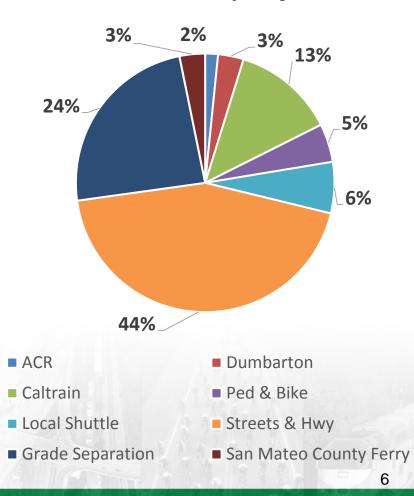
| | FY 2019 Preliminary Budget | Percent of Total Annual Allocations FY19 Preliminary Budget |
|--------------------------------|----------------------------------|---|
| Allocations to Local Entities | \$19.4 | 22% |
| | | |
| SFO BART Extension | 1.7 | 11%_ |
| Paratransit | 3.5 | 5% |
| Transfer to SMCTD For Caltrain | 6.9 | |
| Total Appual Allocations | ¢ጋ1 ር | Local Entities SFO |
| Total Annual Allocations | \$31.5 | Paratransit Caltrain |



Measure A Expenditures (in millions)

| | FY 2019 Preliminary Budget |
|--------------------------------|----------------------------------|
| Congestion Relief | \$0.9 |
| Dumbarton | 1.7 |
| Caltrain | 6.9 |
| Pedestrian & Bicycle | 2.6 |
| Local Shuttle | 3.5 |
| Streets & Highways | 23.7 |
| Grade Separation | 13.0 |
| San Mateo County Ferry Service | 1.7 |
| Total Program Expenditures | \$54.0 |

Percent of Total Measure A Expenditures FY19 Preliminary Budget





Transportation Authority

Preliminary FY2019 Budget

Board of Directors May 3, 2018