



## **Presentation Overview**

- Measure A: Transit Ferry Program
- South San Francisco Ferry Service and Ridership
- Shuttle Service and Ridership
- WETA Ridership Enhancement Program



## **Measure A: Transit - Ferry Program**

- New Measure A Funding
  - 2% of sales tax revenues
  - \$30 million over life of program
- Purpose
  - Cost-effective ferry service to South San Francisco and Redwood City
- Funding split
  - Cities agreed to a split of \$15 million each

3



## So. San Francisco Ferry Terminal

- TA Allocation
  - December 2008 (Resolution 2008-25)
  - \$15 million for construction of terminal
- Funding Agreement
  - √ 3-party (TA, City of SSF and WETA)
  - ✓ SSF and WETA to submit a business plan
  - Maintain water channels/ferry terminal for emergency use *(ongoing)*
  - Operate ferry service for 5 years



## So. San Francisco Ferry Construction

Completed in May 2012

Final Project Cost Breakdown:

Measure A: \$ 8.1 million

Other Funds: \$43.2 million

Total: \$51.3 million

 \$7 million Measure A funds unspent; returns to Ferry Program

5



## So. San Francisco Ferry Terminal





## WETA Ferry Service Operations

- Service
  - Initiated on June 4, 2012
  - \$7 Fare
  - Route: Alameda Oakland SSF
  - 7 trips daily
    - 4 morning trips (includes 1 reverse commute)
    - 3 evening trips (includes 1 reverse commute)
- Annual Operating Budget: \$3.4 million
  - Regional Measure 2 (92%)
  - Fares (8%)

7



#### South San Francisco Ferry Average Daily Ridership By Month





## So. San Francisco Ferry Service

## **Current Performance (July 2012-Mar 2013):**

- Ridership (avg. daily riders): 144
- Average cost per rider: \$77/ rider
- Farebox recovery ratio: 8%

## **Funding Agency Requirements:**

- · MTC (operating)
  - Meet 40% farebox recovery ratio (peak period)
  - 3 years
- TA (capital)
  - Operate service for 5 years

9



# So. San Francisco Ferry Shuttles



## Measure A Local Shuttle Program

- Measure A Shuttle funding
  - 4% of Measure A program
  - ~ \$2.4 million annually
- Call for Projects every 2 years
  - Cycle 1 (FY2011 and FY2012)
  - Cycle 2 (FY2013 and FY2014)
- Community and Commuter shuttle

11



## So. San Francisco Shuttle

- Operated by Alliance
  - 2 Ferry Shuttle Routes
    - Oyster Point
    - Utah Grand
    - Connection timed with ferry arrival/departure
    - Began June 4, 2012
- Operating Funds (FY2013+FY2014)

TA: \$349,795 (65%)

WETA + Employers: \$188,352 (35%)

Total: \$538,147



### South San Francisco Ferry Shuttles Average Daily Ridership




13



## Shuttle Service Performance June 2012 – March 2013

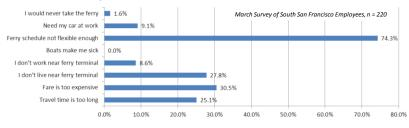
- Oyster Point (Ferry)
  - Average daily riders: 16
  - Average cost per rider: \$22/rider
- Utah Grand (Ferry)
  - Average daily riders: 12
  - Average cost per rider: \$29/rider

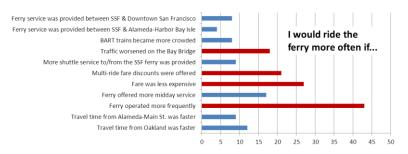


#### WATER EMERGENCY TRANSPORTATION AUTHORITY

#### **March Survey of South San Francisco Employees**

#### I don't ride the ferry because...

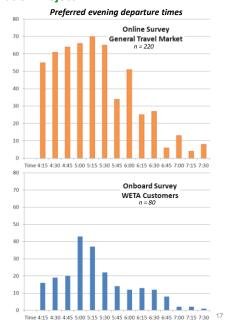




#### WATER EMERGENCY TRANSPORTATION AUTHORITY

#### 12-month Ridership Development Demonstration Project

- Surveys of WETA passengers and general travel market
- Attempt to add more choice for prospective customers
- · Explore midday San Francisco market on a limited basis
- Opportunity to share crew costs with contract operator
- · Use of deadhead runs to midday layover in San Francisco
- · Additional annual operating expense of \$228,000
- 12-month trial period, expectations of continual ridership growth



#### WATER EMERGENCY TRANSPORTATION AUTHORITY

#### Proposed Schedule, 12-month Demonstration Project

#### 2012 Schedule

2013 Schedule 3 peak trips in AM & PM Sweet spot departure time

3 peak trips in AM, 2 in PM Early & Late departure times

#### AM To South San Francisco

Depart Alameda	Depart Oakland	Arrive South San Francisco
6:25 AM	6:40 AM	7:15 AM
7:25 AM	7:40 AM	8:15 AM
7:55 AM	8:10 AM	8:45 AM

#### AM To South San Francisco

Depart Alameda	Depart Oakland	Arrive South San Francisco
6:30 AM	6:40 AM	7:15 AM
7:30 AM	7:40 AM	8:15 AM
8:00 AM	8:10 AM	8:45 AM

Depart Alameda	Depart Oakland	Arrive South San Francisco
6:30 AM	6:40 AM	7:15 AM
7:30 AM	7:40 AM	8:15 AM
8:00 AM	8:10 AM	8:45 AM

#### Midday trips to San Francisco

#### Wednesday AM From South San Francisco

Depart South San Francisco	Arrive Downtown Ferry Bldg	Arrive Pier 41
9:00 AM	9:30 AM	9:45 AM

#### Friday AM From South San Francisco

Depart South San Francisco	Arrive Downtown Ferry Bldg	Arrive Pier 41
9:00 AM	9:30 AM	9:45 AM

#### PM From South San Francisco

Depart South San Francisco	Arrive Oakland	Arrive Alameda
4:15 PM	4:50 PM	5:05 PM
5:45 PM	6:30 PM	6:15 PM

#### PM From South San Francisco

Depart South San Francisco	Arrive Oakland	Arrive Alameda
4:20 PM	4:55 PM	5:10 PM
5:20 PM	6:00 PM*	5:50 PM
6:20 PM	6:55 PM	7:10 PM
*D + + ! -	d- 61	

#### Wednesday PM To South San Francisco

Depart Pier 41	Depart Downtown Ferry Bldg	Arrive South San Francisco
1:50 PM	2:05 PM	2:40 PM

#### Friday PM To South San Francisco

Depart Pier 41	Depart Downtown Ferry Bldg	Arrive South San Francisco	
3:15 PM	3:30 PM	4:00 PM	4.0

#### WATER EMERGENCY TRANSPORTATION AUTHORITY

#### **Demonstration Project Marketing Plan**

#### Direct Mail:

- 3,300 promotional post cards to 1,100 SSF businesses
- 60,000 post cards to SSF households

#### Email & Web:

- 5,100 "commuter packets" to 1,700 targeted SSF work site addresses
- Ads & blog posts on local SSF sites

#### <u>Print</u>

• 30,000 free standing inserts in SF Chronicle

#### <u>Radio</u>

· Drive time spots on KCBS

#### Outdoor

· Shuttle wrap & billboard

#### **Ferry Terminal Events**

 Co-host events with San Mateo County Transit Advocates, the Alliance, and the SSF Chamber of Commerce





