

ADA Paratransit Service



- ADA Americans with Disabilities Act
- Paratransit Customers
- Cost & Funding Source
- Operating Statistics
- Summary



ADA



Americans with Disabilities Act passed in 1990

- Full accessibility on all fixed-route buses (lifts/ramps)
- Complimentary paratransit service for those unable to ride fixed-route transit
- ADA Paratransit characteristics/requirements:
 - Service must be provided within ¾-mile zone of fixed-route service
 - Service day/time parallel to fixed-route service
 - Shared ride
 - Advance reservation
 - Zero denial for service

3

SamTrans Paratransit Service



- Paratransit service provides equal opportunity for mobility to people with disabilities who cannot use conventional fixed-route transit
- Commitment to paratransit pre-dates ADA
- Provides service beyond what is required by ADA
- Demand for ADA service has grown dramatically
- Federal mandate

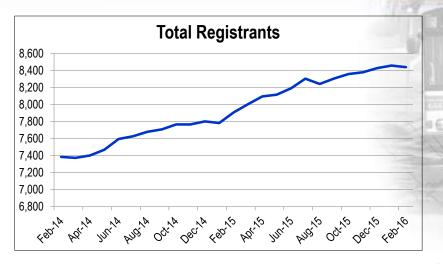


Paratransit Customers

5

Paratransit Registrants

samTrans



Paratransit Customers

samTrans

- 63% are 70 years or older
- 21% are non-ambulatory
- 19% have cognitive disabilities
- 11% have visual disabilities
- 22% receive fare assistance



Source: Paratransit customer data

7

Paratransit Customer Trips

samTrans

- 10% go to dialysis centers
- 15% go to adult day care centers
- Other key destinations include: doctor appointments, County services, hospitals, senior centers, colleges, senior housing, and shopping



Paratransit Customers







- All Redi-Wheels and RediCoast users must be certified as eligible for ADA-Paratransit
- SamTrans utilizes a third-party functional assessment process to determine eligibility

9

samTrans

Cost & Funding Sources

Program Costs



						The second second
	FY2010	FY2011	FY2012	FY2013	FY2014	FY2015
Total Costs (\$000)	\$12,908	\$12,677	\$13,583	\$13,767	\$14,111	\$15,387
Total Trips	321,071	315,926	304,427	306,586	314,010	329,040
Average Cost Per Trip	\$40.21	\$40.12	\$44.62	\$44.90	\$44.99	\$46.76
Farebox Ratio	5.3%	6.0%	5.8%	6.0%	5.9%	5.1%

Average cost per trip is up approximately 3.2% per year.

11

How Service is Funded



San Mateo County Transportation Authority Paratransit funding

- Original Measure A
 - \$25 million fund established permanent source, invest, use proceeds to fund service
- New Measure A
 - 4% of measure, approximately \$2.9 million/year designated "...to meet the special mobility needs of county residents through paratransit and other accessible services."

Paratransit Funding Sources SamTrans



F)	/20	1	6	Bu	do	et
		, ,	U	Dи	uy	IC.

San Mateo County	\$5.0 million
District Sales Tax	4.0
Transportation Authority	3.1
Transportation Development Act Funds	1.8
Measure M (Motor Vehicle Reg. Fee)	1.4
Passenger fares	0.8
State Transit Assistance	0.4
Interest (Paratransit Trust Fund)	0.3

\$16.7 million

samTrans

Operating Statistics

How Service is Delivered



- Redi-Wheels & RediCoast are delivered by a contractor with program oversight by SamTrans staff
 - First Transit is the contractor for Redi-Wheels
 - MV Transit is the contractor for RediCoast
- SamTrans owns and maintains a fleet of vehicles for these services (53 cutaway buses and 24 minivans)
- Contractor supplements District fleet with sedans and contracted taxis to meet peak demand





15

Redi-Wheels Operations Center

samTrans

Brewster facility and equipment owned and maintained by SamTrans



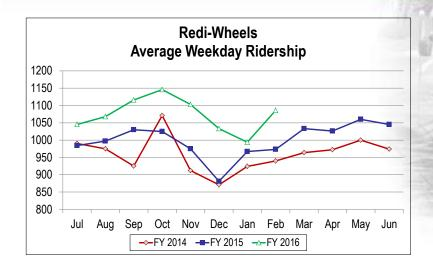






Paratransit - AWR

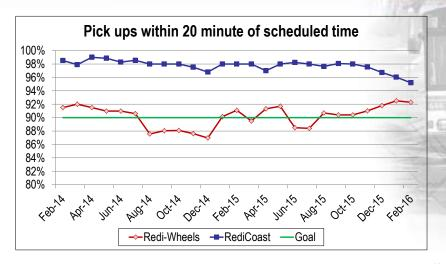




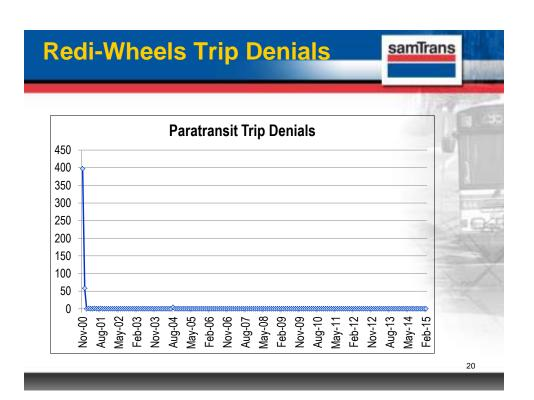
17

On-time Performance









Summary



- · Ridership is increasing
- County demographics pointing towards continued higher demand in the future
- · Service quality is high
 - · Very low complaint rate
 - OTP rate above 90% goal
- Paratransit service is a Federal mandate and contributes to SamTrans structural deficit
- SamTrans continues to monitor costs and provide high-quality ADA service